

INTRODUCING THE VM SERIES

COMBINED METER BOARDS, DATA BOARDS & DISTRIBUTION BOARDS









////////

VYNCO

 $\langle ////$

FEATURES AND BENEFITS



Lockable version of distribution boards available



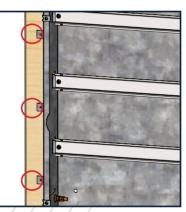
Removable door (right hinging or left hinging)



Appliance white with matching aesthetic



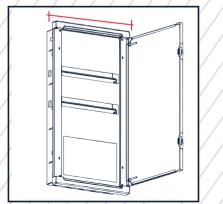
Metal construction that also matches our new metal data board



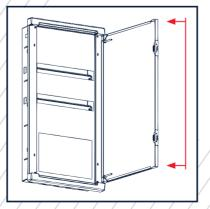
Fold out tabs to sit the board at the right depth in the wall when plasterboard is installed




Location stops on DIN rail align DIN mounted product with the masking panel



Designed to fit between standard 400mm stud centres — perfect for standard single storey and two storey houses



Rotatable boards



Knock outs top and bottom pre-knocked out with open and closed bungs



COMBINED METERBOARDS







 \sim

 \sim

Code	Style	Ways	Metering Space (H ×W × D)	Cover Assembly Dimensions (H x W x D)	Base Dimensions (Cut-out size) (H x W x D)	Price excl. GST
VMC34	Shallow	34	320 × 248 × 84mm	800 x 402 x 35mm	754 x 355 x 98mm	
VMC34D	Deep	34	320 × 248 × 128mm	800 x 402 x 77mm		
VMC51	Shallow	51	320 × 248 × 84mm	800 x 402 x 35mm		
VMC51D	Deep	51	320 × 248 × 128mm	800 x 402 x 77mm		

*Comes with M6 neutral stud with self tapping screw to fit to gear tray, giving the flexibility to use this for connecting the Neutral feed. *The neutral bar has 4x 7,5mm diameter holes which easily cater for a 25mm² cable.

ACCESSORIES

	Code	Description	Price excl. GST
/	VMCB	Conversion Brackets to enable greater depth to an installed shallow VM Series CMB base. Must be used with a deep door and surround	
/	VMCC	Combined Meter Board Surface Mount Kit to fit all VM Combined Meterboards.	
/	VMC34DC	34 Way deep door and surround	
/	VMC51DC	51 Way deep door and surround	
/			
	WWW.VYNCO.C	0.NZ	

VYNCO

DATA & COMMUNICATION BOARD





VMD

Code	Style	Cover Assembly Dimensions (H x W x D)	Base Dimensions (Cut-out size) (H x W)	Price excl. GST
VMD	Shallow	800 x 402 x 35mm	754 x 355mm	

*Pre-drilled for 2x powerpoints or mounting blocks.

ACCESSORIES

ACCESSORIES							
	Code	Description	Price excl. GST				
	VMCC	Data and Communication Board Surface Mount Kit					
/							
	www.v	YNCO.CO.NZ					



DISTRIBUTION BOARDS





 \sim

Code	Ways	Cover Assembly Dimensions (H x W x D)	Base Dimensions (Cut-out size) (H x W x D)	Price excl. GST
VM17	17	323 x 402 x 35mm	277 x 355 x 93mm	
VM34	34	478 x 402 x 35mm	432 x 355 x 93mm	
VM51	51	628 x 402 x 35mm	582 x 355 x 93mm	
VM85	85	963 x 402 x 35mm	920 x 355 x 93mm	

DISTRIBUTION BOARDS - LOCKABLE



Code	Ways	Cover Assembly Dimensions (H x W x D)	Base Dimensions (Cut-out size) (H x W x D)	Price excl. GST
VM17L	17	323 x 402 x 35mm	277 x 355 x 93mm	
VM34L	34	478 x 402 x 35mm	432 x 355 x 93mm	
VM51L	51	628 x 402 x 35mm	582 x 355 x 93mm	
VM85L	85	963 x 402 x 35mm	920 x 355 x 93mm	
VM85L	85	963 x 402 x 35mm	920 x 355 x 93mm	

*144 key



//////

DISTRIBUTION BOARD ACCESSORIES



VM34SK



VM51SK

Code	Description	Dimensions (L x W x H)	Price excl. GST	
VM17SK	Distribution Board Surface Mount Kit to suit VM17/VM17L	341 x 411 x 107mm		
VM34SK	Distribution Board Surface Mount Kit to suit VM34/VM34L	491 x 411 x 107mm		
VM51SK	Distribution Board Surface Mount Kit to suit VM51/VM51L	641 x 411 x 107mm		
VM85SK	Distribution Board Surface Mount Kit to suit VM85/VM85L	976 x 411 x 107mm		



Looking after NZ for over 25 years

Vynco is proudly New Zealand owned and operated, with 100-strong team servicing the local community. Our in-house research and development team designed the VM series boards in consultation with kiwi electricians to create a range of boards to suit the needs of New Zealand's electrical industry.

Auckland

9 Levene Place, Mt Wellington, Auckland 1061 PO Box 12 249, Penrose, Auckland 1642 P (+64) 9 525 6051 F (+64) 9 525 5799 E sales@vynco.co.nz

Christchurch

388-396 Tuam Street, Phillipstown, Christchurch 8011 PO Box 9022, Tower Junction, Christchurch 8149 P (+64) 3 379 9283 F (+64) 3 379 6838 E sales@vynco.co.nz

